

## **Summary Prospectus**

APRIL 30, 2025

# ProFund VP Biotechnology

This Summary Prospectus is designed to provide investors with key fund information in a clear and concise format. Before you invest, you may want to review the Fund's Full Prospectus, which contains more information about the Fund and its risks. The Fund's Full Prospectus, dated April 30, 2025, and Statement of Additional Information, dated April 30, 2025, and as each hereafter may be supplemented or amended, are incorporated by reference into this Summary Prospectus. All of this information may be obtained at no cost either: online at www.profunds.com/vp; by calling 888-PRO-3637 (888-776-3637) (financial professionals should call 888-PRO-5717 (888-776-5717)); or by sending an e-mail request to info@ProFunds.com. The Securities and Exchange Commission has not approved or disapproved these securities or passed upon the adequacy of this Summary Prospectus. Any representation to the contrary is a criminal offense.

### Receive investor materials electronically:

Shareholders may sign up for electronic delivery of investor materials. By doing so, you will receive the information faster and help us reduce the impact on the environment of providing these materials. To enroll in electronic delivery,

- 1. Go to www.icsdelivery.com
- 2. Select the first letter of your brokerage firm's name.
- 3. From the list that follows, select your brokerage firm. If your brokerage firm is not listed, electronic delivery may not be available. Please contact your brokerage firm.
- 4. Complete the information requested, including the e-mail address where you would like to receive notifications for electronic documents.

Your information will be kept confidential and will not be used for any purpose other than electronic delivery. If you change your mind, you can cancel electronic delivery at any time and revert to physical delivery of your materials. Just go to www.icsdelivery.com, perform the first three steps above, and follow the instructions for cancelling electronic delivery. If you have any questions, please contact your brokerage firm.

#### **Investment Objective**

ProFund VP Biotechnology (the "Fund") seeks investment results, before fees and expenses, that track the performance of the S&P Biotechnology Select Industry Index (the "Index").

#### Fees and Expenses of the Fund

The table below describes the fees and expenses that you may pay if you buy, hold, and sell shares of the Fund. The expenses shown do not reflect charges or fees associated with insurance company separate accounts or insurance contracts, which would have the effect of increasing overall expenses. Annuity and policy holders should consult the prospectus for their contract or policy for more information about such charges and fees.

#### **Annual Fund Operating Expenses**

Total Annual Fund Operating Expenses<sup>2</sup>

(expenses that you pay each year as a percentage of the value of your investment)

Investment Advisory Fees	0.75%
Distribution and Service (12b-1) Fees	0.25%
Other Expenses <sup>1</sup>	0.68%

1.68%

- The information in the table has been restated to reflect current fees and expenses.
- ProFund Advisors LLC ("ProFund Advisors") has agreed to waive fees and to reimburse expenses to the extent Total Annual Fund Operating Expenses Before Fee Waivers and Expense Reimbursements, as a percentage of average daily net assets, exceed 1.68% through April 30, 2026. This agreement may not be terminated before that date without the approval of the Fund's Board. Amounts waived or reimbursed in a particular contractual period may be recouped by ProFund Advisors within three years subject to certain limitations.

**Example:** This example is intended to help you compare the cost of investing in the Fund with the cost of investing in other mutual funds.

The example assumes that you invest \$10,000 in the Fund for the time periods indicated and then redeem all of your shares at the end of each period. The example also assumes that your investment has a 5% return each year and that the Fund's operating expenses remain the same. It does not reflect separate account or insurance contract fees or charges. If these charges were reflected, expenses would be higher. Although your actual costs may be higher or lower, based on these assumptions your approximate costs would be:

	1 Year	3 Years	5 Years	10 Years
ProFund VP Biotechnology	\$171	\$530	\$913	\$1,987

The Fund pays transaction and financing costs associated with the purchase and sale of securities. These costs are not reflected in the table or the example above.

#### **Portfolio Turnover**

The Fund pays transaction costs, such as commissions, when it buys and sells securities (or "turns over" its portfolio). A higher portfolio turnover rate may indicate higher transaction costs.

These costs, which are not reflected in the Annual Fund Operating Expenses or in the example above, affect the Fund's performance. During the most recent fiscal year, the Fund's annual portfolio turnover rate was 134% of the average value of its portfolio.

#### **Principal Investment Strategies**

The Fund invests in securities that ProFund Advisors believes, in combination, should track the performance of the Index.

The Index is designed to measure the performance of biotechnology companies included in the S&P Total Market Index. The S&P Total Market Index is designed to track the broad equity market listed and domiciled in the U.S. The Index includes companies in the biotechnology sub-industry according to the Global Industry Classification Standard (GICS). These companies are then weighted using an equal weight methodology with liquidity adjustments. The Index's composition and the assigned weights are reevaluated every September with additional weight adjustments in March, June, and December. The Index is constructed and maintained by S&P Dow Jones Indices LLC. More information about the Index can be found using the Bloomberg ticker symbol "SPSIBI."

Under normal circumstances, the Fund will invest at least 80% of its total assets in components of the Index or in instruments with similar economic characteristics.

The Fund will invest principally in the securities listed below.

• Equity **Securities** Common stock issued by public companies.

ProFund Advisors uses a mathematical approach to investing in which it determines the type, quantity and mix of investment positions that it believes, in combination, the Fund should hold to produce returns consistent with its investment objective. The Fund seeks to remain fully invested at all times in financial instruments that, in combination, provide exposure consistent with the investment objective, without regard to market conditions, trends or direction. The Fund may also invest in or gain exposure to only a representative sample of the securities in the Index or to securities not contained in the Index or in financial instruments, with the intent of obtaining exposure consistent with the investment objective.

Please see "Investment Objectives, Principal Investment Strategies and Related Risks" in the Fund's Prospectus for additional details.

#### **Principal Risks**

You could lose money by investing in the Fund.

• Pharmaceuticals, Biotechnology, and Life Sciences Industry Risk — The risks of investments in the industry include: heavy dependence on patents and intellectual property rights, with profitability affected by the loss or impairment of such rights; risks of new technologies and competitive pressures; large expenditures on research and development of products or services that may not prove commercially successful or may become obsolete quickly;

#### 4 :: ProFund VP Biotechnology

regulations and restrictions imposed by the Food and Drug Administration, the Environmental Protection Agency, state and local governments, and foreign regulatory authorities; and thin capitalization and limited product lines, markets, financial resources or personnel. Moreover, stock prices of biotechnology companies are very volatile, particularly when their products are up for regulatory approval and/or under regulatory scrutiny. The biotechnology sector may also be affected by risks that affect the broader health care industry, including expenses and losses from extensive litigation on product liability and similar claims. The pharmaceuticals sector may also be affected by risks that affect the broader health care industry, including: heavy dependence on patent protection, with profitability affected by the expiration of patents; competitive forces that may make it difficult to raise prices and, in fact, may result in price discounts; and thin capitalization and limited product lines, markets and financial resources or personnel.

- Equity and Market Risk Equity markets are volatile, and the value of equity securities and other instruments correlated with equity markets may fluctuate dramatically from day to day. Equity markets are subject to corporate, political, regulatory, market and economic developments, as well as developments that impact specific economic sectors, industries or segments of the market.
- Correlation Risk A number of factors may affect the Fund's ability to achieve a high degree of correlation with the Index. Fees, expenses, transaction costs, among other factors, will adversely impact the Fund's ability to meet its investment objective. In addition, the Fund's exposure may not be consistent with the Index. For example, the Fund may not have exposure to all of the securities in the Index, its weighting of securities may be different from that of the Index, and it may invest in instruments not included in the Index.
- Industry Concentration Risk The Index may have a significant portion of its value in issuers in an industry or group of industries. The Fund will allocate its investments to approximately the same extent as the Index. As a result, the Fund may be subject to greater market fluctuations than a fund that is more broadly invested across industries. As of December 31, 2024, the Index had a significant portion of its value in issuers in the pharmaceuticals, biotechnology & life sciences industry group.

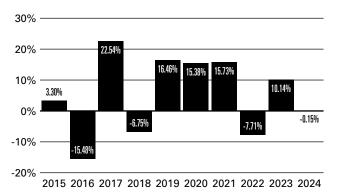
- Non-Diversification Risk The Fund has the ability to invest a relatively high percentage of its assets in the securities of a small number of issuers. This may increase the Fund's volatility and increase the risk that the Fund's performance will decline based on the performance of a single issuer.
- Index Performance Risk The Index used by the Fund may underperform other asset classes and may underperform other similar indices. The Index is maintained by a third party provider unaffiliated with the Fund or ProFund Advisors. There can be no guarantee that the methodology underlying the Index or the daily calculation of the Index will be free from error.
- Active Investor Risk —The Fund permits short-term trading of its securities. This may have a negative impact on the Fund's ability to achieve its investment objective or maintain a consistent level of operating expenses. In certain circumstances, the Fund's expense ratio may vary from current estimates or the historical ratio disclosed in this Prospectus. In addition, this will increase portfolio turnover and may result in additional costs for the Fund.
- Early Close/Late Close/Trading Halt Risk An exchange or market may close early, close late or issue trading halts on specific securities or financial instruments. In these circumstances, the Fund may be unable to rebalance its portfolio, may be unable to accurately price its investments and/or may incur substantial trading losses.

Please see "Investment Objectives, Principal Investment Strategies and Related Risks" in the Fund's Prospectus for additional details.

#### **Investment Results**

The bar chart below shows how the Fund's investment results have varied from year to year, and the table shows how the Fund's average annual total returns for various periods compare with different broad measures of market performance. This information provides some indication of the risks of investing in the Fund. The Fund's performance information reflects applicable fee waivers and/or expense limitations in effect during the period presented. Absent such fee waivers/expense limitations, if any, performance would have been lower. It does not reflect charges and fees associated with a separate account that invests in the Fund or any insurance contract for which it is an investment option. Charges and fees will reduce returns. Past results are not predictive of future results.

#### **Annual Returns as of December 31**



Best Quarter (ended 6/30/2020): 22.81% Worst Quarter (ended 9/30/2015): -16.30%

The year-to-date return as of the most recent quarter, which ended March 31, 2025, was -10.41%.

#### **Average Annual Total Returns**

As of December 31, 2024

	One	Five	Ten	Inception
	Year	Years	Years	Date
ProFund VP Biotechnology	-0.15%	6.27%	4.65%	1/22/2001
S&P Biotechnology Select				
Industry Index <sup>1</sup>	1.18%	-0.89%	3.97%	
S&P Total Market Index <sup>1</sup>	23.87%	13.77%	12.47%	

Reflects no deduction for fees, expenses or taxes. Adjusted to reflect the reinvestment of dividends paid by issuers in the Index.

#### Management

The Fund is advised by ProFund Advisors. Michael Neches, Senior Portfolio Manager, and Tarak Davé, Portfolio Manager, have jointly and primarily managed the Fund since October 2013 and March 2018, respectively.

#### **Purchase and Sale of Fund Shares**

Shares are available for purchase by insurance company separate accounts to serve as an investment medium for variable


insurance contracts, and by qualified pension and retirement plans, certain insurance companies, and ProFund Advisors. Investors do not contact the Fund directly to purchase or redeem shares. Please refer to the prospectus of the relevant separate account for information on the allocation of premiums and on transfers of accumulated value among sub-accounts of the separate accounts that invest in the Fund.


#### **Tax Information**

The Fund normally distributes its net investment income and net realized capital gains, if any, to its shareholders. If you are a holder of a contract or policy that invests in the Fund through an insurance company separate account, then these distributions will generally not be taxable to you; please consult the prospectus or other information provided to you by the insurance company regarding the tax consequences of your contract or policy. If you are a holder of such a contract or policy, or if you are investing through a pension or retirement plan that is a tax-advantaged arrangement, you may be taxed later upon distributions with respect to or from those contracts or arrangements. The Fund intends to distribute income, if any, and capital gains, if any, at least annually.

#### **Payments to Insurance Companies and** Other Financial Intermediaries

The Fund or its distributor (and related companies) may pay insurance companies, which in turn may pay broker-dealers or other financial intermediaries (such as banks and insurance companies, or their related companies) for the sale and retention of variable contracts and/or policies which offer Fund shares. These payments may create a conflict of interest for a financial intermediary selling such variable contracts and/or policies, or may be a factor in the insurance company's decision to include the Fund as an investment option in its variable contract or policy. For more information, ask your financial advisor, visit your financial intermediary's website or consult the prospectus for the contract or policy.







P.O. Box 182800 Columbus, OH 43218-2800

### **ProFunds**®

Post Office Mailing Address for Investments P.O. Box 182800 Columbus, OH 43218-2800

Phone Numbers

For Financial Professionals: **(888) PRO-5717** (888) 776-5717 For All Others: **(888) PRO-FNDS** (888) 776-3637 Or: (614) 470-8122

Fax Number: (800) 782-4797

Website Address: ProFunds.com